

Visual Story Waterfront Theatre



A visual story helps people prepare for a new experience or decide if this space works for them.

Table of content

You can click on any of them and go straight to that page

Where is the Waterfront Theatre?

Accessibility

Getting to Waterfront Theatre

The front door

Box Office / Buying Tickets

The Lobby

Stroller parking

Going into the Theatre

Inside the Theatre

<u>Washrooms</u>

Baby Change Tables

Staff & Volunteers

Questions?

<u>Credits</u>



This sign is the entrance to Granville Island.

<u>Click here to see</u> <u>a map of Granville Island</u>

Where is Waterfront Theatre?

On Granville Island at 1412 Cartwright St



Across from Carousel theatre

Next to the kid's market



Accessibility

- Waterfront Theatre is wheelchair accessible including the washrooms
- Wheelchair users sit in the front row
- There are no automatic buttons to open any of the doors
- The box office counters are low enough for wheelchair users
- Except for the front row, you need to use stairs to get to your seat There are railings for support.

Getting to Waterfront Theatre: lots of options

Walking

Granville Island is wonderful to walk to. It is also nice to walk around but there are no real sidewalks so it can be confusing to know where to walk.

Click here for pictures of the route on Granville Island

Biking

<u>Click here</u> to see where the free bike valet is.

<u>Click here</u> for pictures of the route on Granville Island

Link to where it is on google maps

Skip to Pictures of the Venue

Driving/Parking

There is pay parking until 6pm everywhere on Granville Island. On the weekend it can be very hard to find a spot. <u>Click here more information</u> about parking.

Public Transportation

There are no busses that go onto Granville Island. The closest bus stops are a 5 minute walk away. <u>Click here</u> to see:

- Where the bus stops are
- Which busses stop there
- How to walk from the bus stop to the theatre



Bike Valet

The bike valet is free.

It is there from the May long weekend till the September long weekend.

Open from 10am - 7:30pm



It is in parking lot 55 on Old Bridge street.

Turn left at this sign to go there.



The bike valet is on your left.

Skip to Pictures of the Venue



There is an **accessible parking spot** right in front of the theatre

Parking

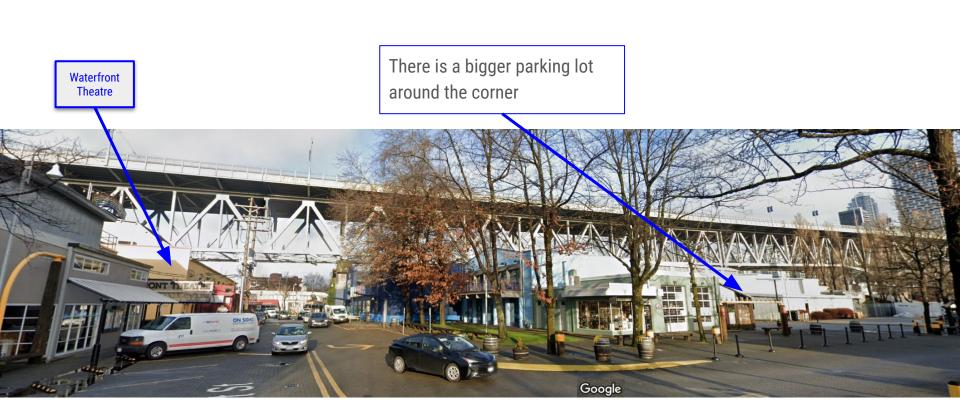
- You need to **pay for parking** between 11AM 6PM
- To find out prices <u>click here</u>
- Parking is free before 11AM & after 6PM
- On the weekend it is very busy and often hard to find parking closeby

The closest parking lot is next to the building

View Map on Google Maps

More parking on the next page





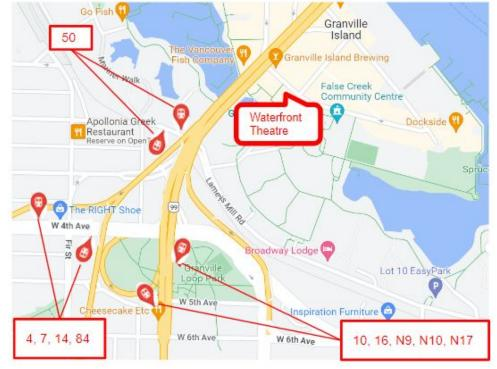
Coming by Bus

Look up your bus route on <u>Google maps</u>

These are the busses that have stops close to Granville Island


- 50
 <u>click here</u> for directions with pictures
 from the bus stop
- 4, 7, 14, 84
 <u>click here</u> for directions with pictures from the bus stop
- 10, 16, N9, N10, N17
 <u>click here</u> for directions with pictures from the bus stop

Skip to Pictures of the Venue




This is where the bus stops are.

Walking from the 50 Bus Stop



Walk towards the Granville bridge





Head to the street that is right below the bridge, it is called Anderson Street

Go to the other side of Anderson Street and turn left onto Anderson Street





Click here for next part of the walk

Walking from the 4, 7 and 84 Bus Stop

This is the Westbound bus stop Go to the next page for the route





This is the Eastbound bus stop <u>Click here for pictures of the route</u>

Walking from the 4, 7 and 84 Bus Stop.



Turn right you get off the bus and head along West 4th Ave towards Granville Bridge above you.



Cross Fir street and then cross Anderson Street and turn left onto Anderson Street.

Click here for next part of the walk



Walk towards the Granville bridge.



Use the crosswalk. Go left again to keep going to the bridge. Right after the bridge,

cross 4th avenue.



Then cross the street again, towards the big billboard.

There will be another picture on the billboard, it changes all the time.



After you cross the street, turn left.



Keep following the path.

Click here for next part of the walk

Walking from the 10, 14 and 16 Bus Stop on Granville Street

This is the Northbound bus stop

Click here to see pictures of the route

This is the Southbound bus stop

Go to the next page to see the route






This is what the Southbound bus stop looks like.

To get to the other side of the street there is a tunnel.

Walk away from the Granville Street,

down the path towards the park.



After a few feet turn right, into the tunnel.



At the end of the tunnel, go right.



After you come out of the tunnel, turn left before the stairs.



Go up those stairs and turn right.

Click here for next part of the walk

Walking from the 10, 14 and 16 Bus Stop on Granville From the Northbound bus stop





This is Northbound bus stop. Walk back along Granville Street, away from the bridge. After a few feet, turn left and go down the stairs towards the park.



Right away, turn left down the first path in the park.



Keep going down the path through the park until you reach West 4th Avenue.



Cross West 4th Avenue at the lights.



At the other side, immediately turn right and cross Anderson Street.





Keep following the path.

As soon as you're across the street, turn left and go down the path.

Going to Waterfront Theatre from the Granville Island entrance





You will see the big GRANVILLE ISLAND sign. Keep going straight, across the bridge.



Turn right onto Cartwright Street after the yellow building. This is the Kids Market.



Keep walking straight along Cartwright Street. Waterfront theatre is on the right, just past the red train wagon.

This is the Waterfront theatre






Front door



Someone will scan your ticket at the door.

Inside the building



Box Office / Buying tickets

If you need to pick up your tickets or buy tickets, you can do that here.





The Lobby

If you turn left after walking in the door you will be in the lobby.


The arrows show where you walk in.





Stroller parking

Strollers can be left in the lobby



Going into the Theatre

Go through the door at the end of the lobby





These are the doors on the inside $\,\rightarrow\,$

Inside the theatre

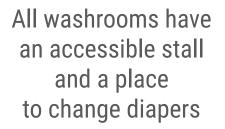
These are the doors you come in through



This is what the theatre looks like.



There will be different things on the stage for every show.



Washrooms



Women's

Anyone is allowed to use any of the washrooms

Please use the washroom where you feel most comfortable 37



Men's



Women's Washrooms





The stall at the end is the accessible stall

It also has a baby change table



Men's Washrooms



There is only one stall, it is accessible

It also has a baby change table

There are two urinals







Baby Change Tables

There is one in each washroom

They are both in the accessible stall







These are the different pins and badges \rightarrow

Staff & Volunteers

Our staff & volunteers will have a pin or lanyard or t-shirt with our logo.

If you need anything, ask them!



BIG KID VOLUNTEER These buttons also tell you if this person knows other languages

Questions?

Do you have a question? Do you need more information?

Send us an email: info@childrensfestival.ca

Or you can call us Monday to Friday, 8:30 am to 4:00 pm: +1 604 708 5655

Credits

This Visual Story was created with the help of a template created with the input of many consultants, patrons, artists and fellow arts organizations.

Special thanks to the PuSh International Performing Arts Festival, Intrepid Theatre, Vancouver Writers Fest, the Gateway Theatre and Jake Anthony.

Want to create a visual story for your show, event or venue? Email Anika and she will share the template: <u>anikasurtitles@gmail.com</u>

We welcome all feedback! You can email <u>anikasurtitles@gmail.com</u> and <u>info@childrensfestival.ca</u>